

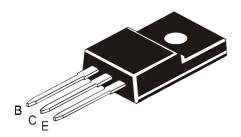
## Continental Device India Limited

An IS/ISO 9002 and IECQ Certified Manufacturer



### NPN HIGH VOLTAGE HIGH SPEED SILICON POWER TRANSISTOR

BUF508A



TO-220FP Fully Isolated Plastic Package

### **Applications**

High voltage, high - speed switching transistor in TO - 220FP package envelope intended for use in horizontal deflection of colour television circuits.

#### **ABSOLUTE MAXIMUM RATINGS.**

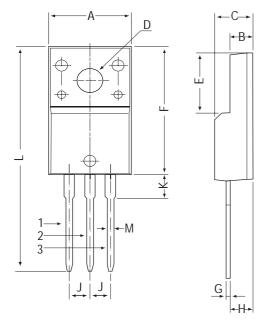
DESCRIPTION	SYMBOL	VALUE	UNIT	
Collector Emitter Voltage Peak Value; VBE=O	VCESM	1500	V	
Collector Emitter Voltage	$V_{CEO}$	700	V	
Collector Current (DC)	I <sub>C</sub>	8.0	Α	
Collector Current (Peak)	$I_{CM}$	15	Α	
Base Current (DC)	l <sub>B</sub>	4.0	Α	
Base Current (Peak)	I <sub>BM</sub>	6.0	Α	
Reverse Base Current	- IB(AV)	100	mA	
(DC or average over any 20ms period)				
Reverse Base Current *(Peak Value)	I <sub>BM</sub>	5.0	А	
Power Dissipation upto Tmb=25°C	Ptot	60	W	
Operating & Storage Junction	$T_{j,Tstg}$	-65 to +150	°C	
Temperature Range				
*Turn off current				

ELECTRICAL CHARACTERISTICS (Tc=25°C unless specified otherwise)

DESCRIPTION	SYMBOL	TEST CONDITION	MIN	<b>MAX</b> 1.0	mA
Collector Cut off Current **	I <sub>CES</sub>	VCE=VCESM max, VBE=0	-		
		Tj=125°C			
		VCE=VCESM max, VBE=0	-	2.0	mΑ
<b>Emitter Cut off Current</b>	$I_{EBO}$	$V_{EB}=6V,I_{C}=0$	-	10	mΑ
Collector Emitter (sus) Voltage	V <sub>CEO (sus)</sub>	$I_C=100$ mA, $I_B=0$ , $L=25$ mH	700	-	V
Collector Emitter Saturation Voltage	V <sub>CE (Sat)</sub>	$I_C=4.5A$ , $I_B=2A$	-	1.0	V
Base Emitter Saturation Voltage	VBE(Sat)	$I_C=4.5A$ , $I_B=2A$	-	1.3	V
DYNAMIC CHARACTERISTISC					
Transition Frequency	ft	IC=0.1A, VCE=5V, f=5MHz	TYP 7.0		MHz
Collector Capacitance	Cc	IE=ie=0, VCB=10V, f=1MHz TYP 125		P 125	pF

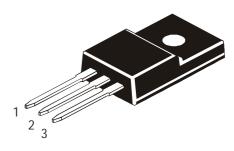
# TO-220FP Fully Isolated Plastic Package

## **TO-220FP Fully Isolated Plastic Package**



DIM	MIN	MAX			
А	9.96	10.36			
В	2.60	3.00			
С	4.50	4.90			
D	3.10	3.30			
E	7.90	8.20			
F	16.87	17.27			
G	0.45	0.50			
Н	2.56	2.96			
J	2.34	2.74			
K	_	3.08			
L	_	30.05			
М	_	0.80			
All alternative to the second					

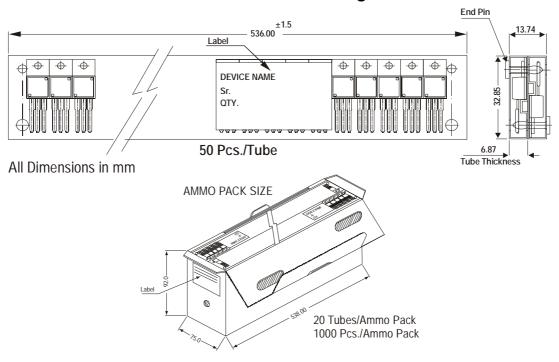




Pin Configuration

- 1. Base
- 2. Collector
- 3. Emitter

## **TO-220 FP Tube Packing**



## **Packing Detail**

PACKAGE	STANDARD PACK		INNER CARTON BOX		OUTER CARTON BOX		
	Details	Net Weight/Qty	Size	Qty	Size	Qty	Gr Wt
TO-220FP	200 pcs/polybag 50 pcs/tube		3" x 7.5" x 7.5" 3.5" x 3.7" x 21.5"	1K 1K	17" x 15" x 13.5" 19" x 19" x 19"	16K 10K	36 kgs 28 kgs

Notes BUF508A

TO-220FP Fully Isolated Plastic Package

### **Disclaimer**

The product information and the selection guides facilitate selection of the CDIL's Discrete Semiconductor Device(s) best suited for application in your product(s) as per your requirement. It is recommended that you completely review our Data Sheet(s) so as to confirm that the Device(s) meet functionality parameters for your application. The information furnished in the Data Sheet and on the CDIL Web Site/CD is believed to be accurate and reliable. CDIL however, does not assume responsibility for inaccuracies or incomplete information. Furthermore, CDIL does not assume liability whatsoever, arising out of the application or use of any CDIL product; neither does it convey any license under its patent rights nor rights of others. These products are not designed for use in life saving/support appliances or systems. CDIL customers selling these products (either as individual Discrete Semiconductor Devices or incorporated in their end products), in any life saving/support appliances or systems or applications do so at their own risk and CDIL will not be responsible for any damages resulting from such sale(s).

CDIL strives for continuous improvement and reserves the right to change the specifications of its products without prior notice.



CDIL is a registered Trademark of
Continental Device India Limited
C-120 Naraina Industrial Area, New Delhi 110 028, India.
Telephone + 91-11-579 6150 Fax + 91-11-579 9569, 579 5290
e-mail sales@cdil.com www.cdil.com